## **ACCESSIBLE SHOWER PANEL**



Rear Fixed Model Shown (Front Fixed Model with Security Screws available)



- 304 Stainless Steel
- Integrated soap holder with raised landing texture
- 2 x built in security shower heads for dual users
- Push button activated shower heads
- Easy to maintain one piece manufacture (excluding shower units)
- Wall Mounting Frame (rear fixed model)



BRITEX Accessible Shower Panels are suitable to be specified for correctional and prison projects due to their vandal and contraband proof features. This model incorporates two built in security shower head for dual users. Both showers access tempered water and are activated by individual push button control valves (on/off). A wall mounting frame is provided with rear fixed models while front fixed models are supplied with security tamper resistant screws.



BRITEX~S.S.~Accessible~Shower~Panel-Incorporating~2~x~push~button~activated~security~shower~heads~and~integrated~soap~holder,~rear/front~fixed~-Product~Code~US-BSPA

\*RED TEXT may denote a variable where one option only is to be selected, a nominal dimension that needs to be specified, or an optional feature that can be removed if not required. Please refer to the back of this page for additional specification details and options.

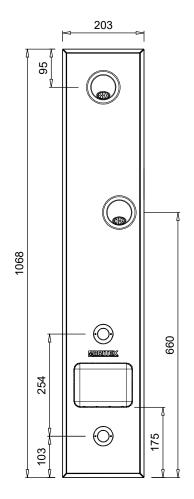
VISIT BRITEXUSA.COM TO DOWNLOAD THE MOST CURRENT PRODUCT LITERATURE

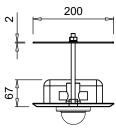


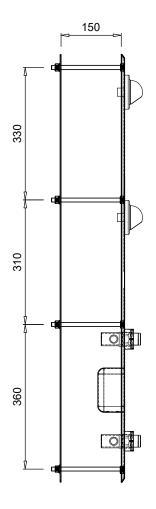
## **ACCESSIBLE SHOWER PANEL**

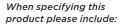
PRODUCT CODE

## **US-BSPA**











- Product Name and Code
- Product Features / Options



• Rear or Front Fixed

VISIT BRITEXUSA.COM TO DOWNLOAD THE MOST CURRENT PRODUCT LITERATURE

