## VENETIAN WASH BASIN



Scan QR code





- Fully hand made, seamless design
- Bench mounted
- Double-skinned construction
- Safety radius edge
- Easy to clean and maintain
- Grade 304 SS (1.2mm -16/18 gauge)
- 40mm waste outlet
- In-built overflow
- Concealed fixings
- · Suits wall and bench mounted tapware
- Perfect for clubs, bars and hotels



The BRITEX Venetian Wash Basin is a fully hand made, double-skinned stainless steel counter top wash basin. Manufactured from heavy gauge commercial grade stainless steel, the Venetian wash basin is supplied complete with a 40mm waste outlet, radius perimeter edge and is both functional and robust. Designed for use in combination with either a wall mounted tap set or tall mixer tap, the Venetian basin has an in-built overflow waste, making it perfectly suited for public access washrooms such as hotels, night clubs and restaurants.



BRITEX Stainless Steel Venetian Wash Basin - 16.77" [426] dia. x 7.25" [185] deep O/A. Double-skinned construction. Supplied in satin finish, complete with in-built overflow and 1.57[40] waste outlet - Product Code US-HBVEN

\*RED TEXT may denote a variable where one option only is to be selected, a nominal dimension that needs to be specified, or an optional feature that can be removed if not required. Please refer to the back of this page for additional specification details and options.

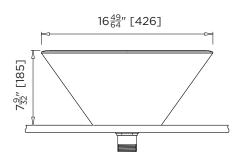
VISIT BRITEXUSA.COM TO DOWNLOAD THE MOST CURRENT PRODUCT LITERATURE



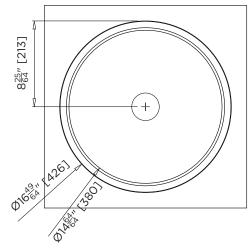
## **VENETIAN WASH BASIN**

PRODUCT CODE

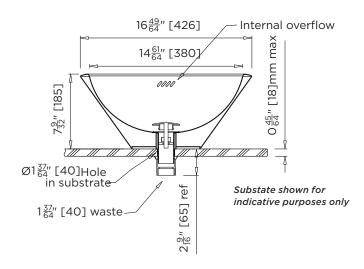
## **US-HBVEN**



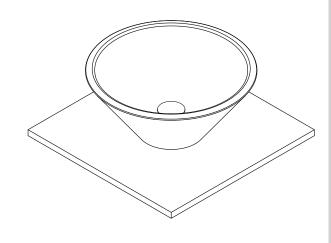
MODEL US-HBVEN Front Elevation



MODEL US-HBVEN Plan



MODEL US-HBVEN Section



MODEL US-HBVEN Isometric View



When specifying this product please include:

- Product Name and Code
- Product Dimensions

VISIT BRITEXUSA.COM TO DOWNLOAD THE MOST CURRENT PRODUCT LITERATURE

