VANDAL RESISTANT CORNER BASIN







Image shows Model HBVRC-W-TW-9101 Wall Mounted Vandal Resistant Basin with Eco Timed Flow Pillar Tap



- Grade 304 SS (1.2mm -16/18 gauge)
- Highly vandal resistant
- Pedestal and Wall Mounted models
- Great space-saving design
- Shroud conceals plumbing connections
- Front fix model includes access panel
- Choice of tapware styles
- Concealed fixings
- 40mm waste outlet supplied
- · Suits public amenities, schools,
- sporting clubs and bars



The BRITEX Stainless Steel Vandal Resistant Corner Hand Basin is highly resistant to vandalism and is particularly suited to washrooms with limited space. Easily installed and fabricated from heavy duty stainless steel, all plumbing connections are housed within the carcass of the basin preventing them from being broken or tampered with. Available in both Pedestal (S trap) and Wall Mounted (P trap) configurations, front-fixed basins are supplied with an access panel, rear-fixed models without. Tap options include an anti-vandal timed flow pillar tap, sensor tap or dome shaped security tapware for maximum vandal resistance.

HBVRC-W - Wall Mounted

BRITEX S.S. Vandal Resistant Corner Hand Basin - $360L \times 360W \times 350H$. Wall mounted, front fixed, supplied complete with, 40mm waste outlet, concealed mounting bracket and XXXX tapware - Product Code US-HBVRCW-TW-XXXX



HBVRC-F - Floor Mounted

BRITEX S.S. Vandal Resistant Corner Hand Basin - 360L x 360W x 850H. Floor mounted. Front/Rear fixed model. Supplied complete with 40mm waste outlet, concealed mounting bracket and XXXX tapware - Product Code US-HBVRC-F-XX-TW-XXXX

*RED TEXT may denote a variable where one option only is to be selected, a nominal dimension that needs to be specified, or an optional feature that can be removed if not required. Please refer to the back of this page for additional specification details and options.

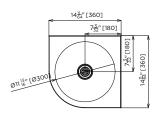
VISIT BRITEXUSA.COM TO DOWNLOAD THE MOST CURRENT PRODUCT LITERATURE



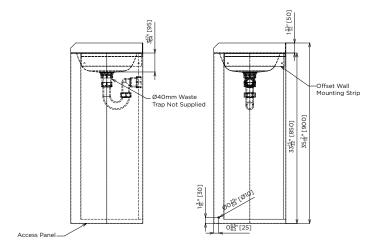
VANDAL RESISTANT CORNER BASIN

PRODUCT CODE

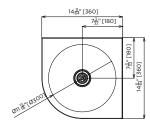
US-HBVRC-W Wall Mounted US-HBVRC-F Floor Mounted



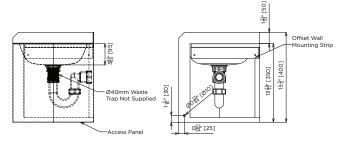
MODEL US-HBVRC-F Plan



MODEL US-HBVRC-F Front and Side Elevation



MODEL US-HBVRC-W Plan



MODEL US-HBVRC-W Front and Side Elevation

When specifying this product please include:



- Product Name and Code
- Product Dimensions
- Tapware details (if required)
- Fixing Method Front or Rear



- Tap holes
- Tapware
- Splashback Panel Up to 500mm High
- Right/left hand access panel

VISIT BRITEXUSA.COM TO DOWNLOAD THE MOST CURRENT PRODUCT LITERATURE

