SAFE HOLD™ TIMED FLOW SINGLE

PUSH BUTTON SECURITY DOME





- Optimal vandal resistance
- Anti ligature design to minimize the risk of self harm
- Can be used for drinking and hand wash
- High quality chrome finish for ease of cleaning and hygiene
- Cold Water Only Available in Dual Dome Model with Hot and Cold Water
- Ideal for security and mental health applications, police stations and penitentiary projects



The BRITEX Safe Hold™ Timed Flow Single Push Button Security Dome is a vandal resistant fixture that is designed to be anti ligature to minimise the risk of self harm. Ideal for use in security and mental health applications as well as for police stations and penetentiary projects for both drinking and hand washing. A high quality chrome finish allows for easy cleaning and added hygiene.



 $BRITEX\ Safe\ Hold^{orall}\ Timed\ Flow\ Single\ Push\ Button\ Security\ Dome\ -\ Cold\ Only.\ Vandal\ resistant\ and\ antiligarure\ design,\ chrome\ plated\ finish\ -\ Product\ Code\ US-TW-SEC-10$

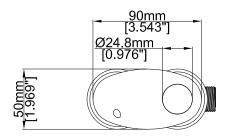
VISIT BRITEXUSA.COM TO DOWNLOAD THE MOST CURRENT PRODUCT LITERATURE

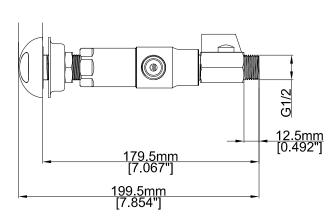


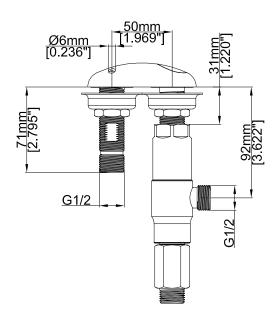
SAFE HOLDTM TIMED FLOW SINGLE PUSH BUTTON SECURITY DOME

PRODUCT CODE

US-TW-SEC-10 (Cold Only)









- Product Name and Code
- Product **Dimensions**



• Dual Security Dome Option

VISIT BRITEXUSA.COM TO DOWNLOAD THE MOST CURRENT PRODUCT LITERATUR

